

#### Frolic Brenda E

- Pieced and quilted by Brenda using a white tread large meander pattern
- Pattern by Bonnie Hunter.
   It was a mystery quilt from Nov.2019 to Feb.2020
- Size 87" square, approx.
- Fabric completely scrappy, Brenda thinks she had eight blues; eight raspberry; several green; 16 background.




## Vintage Cars Julie O

- This vintage car quilt was pieced by Julie using fabric from her stash
- Julie doesn't remember where the panel fabric came from. Most likely a 'gift.'
- The other fabric was from Julie's stash
- Quilted by Larry D
- Donation Quilt for the Cancer Clinic




## Cranky Cat Julie O

- Pieced by Julie
- Quilted by Larry D
- See why Julie calls it Cranky Cat? It looks just like her daughter's miserable critter!




### Community Quilt Julie O

- Pieced by Julie
- Quilted by Larry D
- Made from a panel that was given to Julie
- Rest of the fabric was from Julie's stash
- Size is about 52 x 60



### Community Quilt Judy N

- 'Colour Code' by Lesley Chaisson of Berry Birdy Designs
- Pattern from Quilters Connection Magazine Spring 2019
- Pieced by Judy N
- Quilted by Larry D





#### Vintage Texture Sue O's

- Sue purchased the kit at Katja's
- The quilt is 53"x77."
- Sue pieced and quilted this beauty

Note: The back photo is has been lightened to show the quilting

# Wonky Star Scrapy Quilt Pat M

- In moving to Victoria, Pat realized that she has a fair bit of fabric and to justify buying more, she told the family she was going to use up a 'whole bunch of fabric' in a scrap quilt.
- The 6" block patterns are 'Wonky Stars' and 'Paper Pieced Strips.'
- The size is 64 x 72 inches
- It was pieced by Pat and quilted by Bernadine L of Sooke
- Pat thinks she might keep this one.




### More Scraps Pat M

- After making the first quilt, Pat realized she cut way too many strips.
- She used they up to make a French Braid Baby Quilt
- The Size is 40 x 35 inches
- Not sure who is going to get this.
- Pieced and Quilted by Pat M



### More Darn Scraps! Pat M

- After making the first and second quilts, Pat realized she still had way too many strips.
- She used they up in a lap sized Coin Quilt
- The Size is 42 x 66 inches
- A friend who has some health issues is getting this to hopefully brighten up her time recovering.
- Pieced and quilted by Pat M



### Sisters Scrap Challenge Pat M

 Pat joined the Sisters Scrap Challenge sponsored by Brandy Maslowski & Bonnie Hooley for \$10 for Quilts of Valour (~\$500 was donated).

(They shipped their various scraps to the 110 people participating. Great way to de-stash their studios – ha, ha!)

- A package arrived in the mail and the great variety of scraps is pictured in the top right.
- We could use 1.5 meters of our own fabric for background or sashing but we had to use at least one of every fabric that came in the package. Borders could be an additional fabric. No size requirements.
- The challenge started Apr 1<sup>st</sup> and the quilt had to be finished by May 15, 2021.
- The quilt is 42 x 56" & pieced and quilted by Pat





## Sleigh Bells Donna F

- Sleigh Bells is a folk-art quilt by Jan Patek
- The top is made in seven large sections. Donna quilted each section on her home machine and the joined them using narrow black strips. She added a wide flange border and made it queen size for her guest room.
- Donna worked on it on & off for over a year. She says it was fun selecting the fabric & doing all the applique, but it was a lot of work, so she is glad it is done!



#### Salmon Run Donna F

- This project was from the Cloth Shop (Grandville Island)
- Donna says that it was a fun project ... the colours are gorgeous!
- It took about 2 days to piece and quilt
- Size is 15 x 36 inches
- Donna is making two.
   One for a gift and one for herself!



#### Bear Hugs Donna F

- This quilt is a pattern & kit from the Cloth Shop (Grandville Island)
- It was quick and easy to make
- The Size is 36 x 40 inches
- Pieced and quilted by Donna F
- Made for Donna's newest grandson, Briggs (now 3 months old)



# Distant Vision Joy G

- This wall hanging is 14" x 18" drafted in workshop with Dianne Jansson, November 2018.
- Joy worked on it more off than on machine quilting each tile, added shading with crayon.
- This March Joy made a felted trunk to go with machine stitched cedar branches to add foreground to wall hanging



#### Dinos On Parade Joy G

- Panel and complementary fabric purchased at Katja's at one of her sale days and additional red Dinos in cars and flannel backing by mail order from Hamel's in Chilliwack. The fabric sat in a pizza box (Joy's quilt fabric/ kit storage system) for 5 or more years!!!
- During that time Joy put more fabric in the box to make up the colour palette of missing fabric. More than enough choices.
- 2020 November 22: Joy got the fabric and pattern out to re-acquaint myself in order to make a birthday quilt for Oliver as he will soon be moving into a big bed. Faux binding completed November 28 - within a week!!! It helps when you have a pattern to follow. Lori Dewalt quilted "Dave's dinosaur "pantogram and used Green Kryptonite Glide thread.
- Oliver loves it!



# Valentine Day Quilt to honour heath care workers Mary A


- Mary made this for display at work for Valentine day and to support the health workers, the background is the heart rhythm
- The two bins were full of tiny scraps of fabric, used by Mary to made 13 pet beds





## Friendship Star Brenda S

- Pieced and quilted by Brenda S.
- She made with leftover scraps from the Lone Star quilt that she made several years back (and some from her stash).
- Taken to many retreats many years in the making.
- Quilted in part with rulers –
   Straight edge and circle.



### Community Quilt #1 Doffy B

- "jelly roll race' quilt Doffy made for community quilts.
- They are easy, fast and fun to sew.
- Doffy used the leftover strips for the bindings.
- Pieced by Doffy B
- Back Pieced by Cheryl D
- Quilted by Larry D
- Size 45" x 70"



Community Quilt # 2

Doffy B

- "jelly roll race" quilt Doffy made for community quilts.
- They are easy, fast and fun to sew.
- Doffy used the leftover strips for the bindings.
- Pieced by Doffy B
- Back Pieced by Cheryl D
- Quilted by Larry D
- Size 45" x 70"



Community Quilt # 3 Doffy B

- "jelly roll race" quilt Doffy made for community quilts.
- They are easy, fast and fun to sew.
- Doffy used the leftover strips for the bindings.
- Pieced by Doffy B
- Back Pieced by Cheryl D
- Quilted by Larry D
- Size 45" x 70"




#### Lemoyne Star Doffy B

- This quilt started as a square and was one of three quilt tops that Dianne J. gave to Cheryl to be completed for community quilts.
- Doffy was quite taken with this scrappy lemoyne star and brought it home to finish.
- Luckily, she still had some older Thimbleberries fabrics and found colours that went well with the muted colours in the Lemoyne Star and the cream background. The next thing Doffy needed to do was turn the 38" centre square into a rectangle.
- Doffy decided to make the two side borders narrow and then she made the top and bottom borders just over double the width of the sides.
- The finished size is 45" x 60".



### Diamond Quilt Sandy M

- This is a Quilt that Sandy made recently for her sister, Kim. Its Kim's birthstone, so when she came to Kamloops a couple weeks ago, Sandy gave it to her as a belated Birthday gift!
- Kim's birthday was April 4 and she turned 48! She's the youngest of Sandy's siblings and she loved the quilt!!
- It's designed by MJ Kinman (<u>www.mjkinman.com</u>), she has designed a block for every Birthstone.
- Next Sandy plans to make the March Aquamarine quilt for me!! She quilted it with straight lines in the Diamond and swirls in the black border.
- These patterns are paper pieced and it was so fun to make!!



# Sagebrush Quilters Guild Show & Tell

Thank You to All who sent photos!

There must be more quilts to share – How about yours?

Encourage others to send in photos!

Info to Share

(Slide show will be posted on the website afterwards)

- Who made quilt? / quilted it?
- What's it called / Who is it for?
- Pattern (author or source if free)
- Size of quilt
- What you liked and didn't like about making the quilt
- Was the quilt made from a kit, specific purchased fabric or from stash?
- How long the project has been around????
- Any other fun information you would like to share!

