


### Gypsy Wife Julie O

- Pieced and quilted by Julie
- Was taught by Dianne Jansson more years ago that Julie wants to remember
- Julie finished it in April 2020
- Almost fits a double bed
- The quilt is designed to have the seams sewn to create the design.




### Yellow Quilt<br/>Julie O

- Pieced and quilted by Julie
- This one in yellow and black and made with medallions from Diversity. Dianne was happy to let me use her method to finish them up
- The quilt is not named as of yet.
- Measures 48 x 60 inches
- The quilt is designed to have the seams sewn to create the design.



### Aflutter Julie O

- Pieced by Julie
- This one is called "Aflutter" and was a kit from Heathers a few years ago.
- It was a free project pattern used to advertise the fabric line.
- It measures 80x80 and is for us.
- It was quilted by Lori Dewart at Heathers Fabric Shelf.





### **Stepping Up**Margaret S

- Sewn by Margaret
- Quilted by Lori Dewar
- The animal squares are from Alaska and were found on the free table at Rivershore Guild
- 56 x 64 inches
- Sent it off to my brother in Montreal for his birthday

#### Churn Dash Lynda Mac

- Sewn & Quilted by Lynda
- For Lynda's niece to help her in her battle with cancer



# Oh My Stars Lynda Mac

- Sewn & Quilted by Lynda
- For Lynda's granddaughter




#### The Bee Keeper Lynda Mac

- Sewn & quilted by Lynda
- Panel from Heather's
- Made for a Bee Keeper fiend of Lynda's



#### My Kinda of Town

Lynda Mac





- Sewn & quilted by Lynda
- Paper pieced pattern from Heather's

## Christmas Wreath Doffy B

- Christmas wreath wall hanging 15" x 20"
- Doffy saw a wreath something like this on Pinterest, but it had many more hexis, so she decided to simply it
- I quilted the whole white background and then hand stitched the prepared 'hexi' wreath onto it
- Doffy got carried away making green hexis and ended up making seven wall hangings for Christmas gifts
- A fun project...but Doffy still have more hexis!



## Tri Recs Tricks Sandy M

This is a UFO that I finished in late 2020!

It was a class at guild, about 2005, and Linda King taught it.

I did these blocks in the class and always planned to do more!!

In late fall 2020, I pulled it out,, laid the blocks out and decided to sew them together and forget about making more blocks!!

I quilted it with rulers and free motion on my new sit down long arm, my Bernina Q20!

It's called Tri Recs Tricks, and it hangs in our dining room now!! It's 24 x 36 inches! The fabrics were from my stash!!





Thread Design Sandy M

This one is called "I Did It," and was done and finished recently during and after finishing a fantastic online class with Karlee Porter.

The class is called Graffiti Quilting Master Class.

The quilt is 20 x 21.5 inches, the black fabric is from my stash and the thread used was Glide thread!

It will hang in my home somewhere!!



Dresden Plate Variation

Sandy M

This quilt is from a kit I bought at Katja's Quilt Shoppe!!

It's a lot of mini quilts and this one is the 5th one I've made, there are 3 more to go still!

The name of this one is "Hula Hoop" and was designed by Abbey Lane Quilts! It's 17 x 17 inches and I quilted it with rulers and graffiti quilting on the background white fabric!

It will hang somewhere in our home!!



2020 Pandemic

Postage Stamps

Judy N

Community Quilt

- Pieced by Judy
- Quilted by Larry D




Spiderweb Strings
Judy N

- Community Quilt
- Pieced by Judy
- Quilted by Larry D
- Pattern by Bonnie Hunter




Hollow Nine Patch
Judy N

- Community Quilt
- Pieced by Judy
- Quilted by Larry D



Days of Joy Mystery Quilt Judy N

- Community Quilt
- Pieced by Judy
- Quilted by Larry D



#### The Bird House Quilt

Pat M

- Sewn & quilted by Pat
- Panel & fabric was from Poppin's Parlor (Penticton)
- 36 x 36 inches
- The quilt is designed to have the seams sewn to create the design.
- The key was actuate sewing to hid the seams, not always my best talents.



#### Peek a Boo Wall Hanging

Pat M

- Sewn & quilted by Pat
- 36 x 36 inches
- The challenge was first finding and then using the gold pen to put the design on the machine
- Project is for my quilt room
- Pattern by Krita Dyelle



### Cactus Wall Hanging Pat M

- Appliqued by Sandra L.
- Sewn & quilted by Pat
- 18 x 36 inches
- A UFO project from Sandra
- Have about 6 UFO's to go
- Not sure who will get it





#### Wilderness Ridge Andrea S

- Pattern was designed by Marie Noah of Northern Threads Quilt Shop in Fairbanks Alaska
- It was a 2018 Block of the month pattern.
- Andrea purchased the kit, pattern and fabric.
- The appliques are fusible web and laser cut, so very easy to work with.
- Each block or row is also sold separately which can be finished as a mini quilt.
- This quilt is 84" x 108" and the fabrics are 1895 Hoffman Batik Watercolors.
- Its not quilted yet as Andrea is still working up the courage to do that.

### **Grassy Creek**Val B

- Project from Val B.
- Waiting to be quilted



#### Sagebrush Quilters Guild Show & Tell – Thank You to All Comments & Ideas – Do again?

**Info to Share** (Just the Guild or website or?)

- Who made quilt / quilted it?
- What's it called / Who is it for?
- Pattern (author or source if free)
- Size of quilt
- What you liked and didn't like about making the quilt
- Was the quilt made from a kit, specific purchased fabric or from stash
- How long the project has been around???
- Any other fun information you would like to share

